



## LED PARKING GARAGE FIXTURES (Version 101)



## ABOVE ALL Lighting, Inc.



1501 Industrial Way N. Toms River, NJ 08755



info@abovealllighting.com



www.AboveAllLighting.com

©2020 ABOVE ALL all rights reserved

1

# LS Garage Light



- Around 11% uplight
- Superior Low-glare Illumination
- Performance up to 136LPW
- Sensor and EBU available
- With junction box, Easy for surface or pendant mount.

















## Superior low-glare illumination





## Performance up to 136 LPW

With **junction box**, **easy** for surface or pendant mount



Pendant Mount



Surface Mount



**Trunnion Mount** 





Sensor and EBU available


# **LED** Moon Series Garage Light





- Tempered Clear and frosted glass lens
- Various mounting options
- Programmable Multi-level
- Motion Sensor
- Performance up to 136LPW







Performance up to 136LPW



Programmable Multi-level Motion Sensor




Hook Mount



Pendant Mount

5 0

Surface Mount



# **LED** Vapor Tight

- 6% Up-light to reduce cave effect
- NSF approved for splash and Non-food Zones
- IP66 rated for wet location
- 347V and EBU are available for 40W/4ft





2ft Wire Cord Easy To Wire; No Need To Open The Housing, Easy To Install



16.00






# Vision LED Strip Light

- Around 8% up-light and no glare ٠
- Quick and Easy to wire and install •
- Continuous-run mount •
- Seamless connection •
- Built-in sensor •
- EBU backup available ٠
- Philips driver is used for 2ft,3ft and 4ft



## Vision LED Strip Light

EBU backup available





Surface Mount

V-hook Mount
