



2.3" MAGIC DIRECT LED LINEAR LIGHT Recessed / Suspended / Surface Mounted









PRODUCT DESCRIPTION

The 2.3" Magic Linear Light is available in recessed mount. It is available in 2.3" width with 2ft, 3ft, 4ft and 8ft lengths options, simply provide linear, powerful lighting to any atmosphere. This linear lighting features a streamlined linear form factor designed for maximum versatility. With their superior flexibility by wattage selectable and CCT adjustable, Magic Linear creates a balance between esthetics, visual comfort and lighting performance, designed to meet the most demanding lighting challenges.

FEATURES

- Trimless recessed, suspended and surface mounted
- T-grid or dry ceiling compatible
- · Continuous runs or custom pattern
- · Available in 2ft, 3ft, 4ft and 8ft
- Wattage selectable (50%/75%/100%)
- 3000K, 3500K, 4000K selectable

ELECTRICAL SYSTEM

- Input Voltage: 120-277V, 50/60Hz
- Operating temperature range: -4-104°F(-20-40°C)
- Power Factor: > 0.9 at full load
- Total Harmonic Distortion: < 20% at full load

PERFORMANCE

CRI

80

CCT

3000K \ 3500K \ 4000K

Dimming

1-10V Dimming

Compatible Dimmer

LUTRON: DVSTV

LEVITON: IP710

Projected Lifetime

L70 - 100,000 Hours

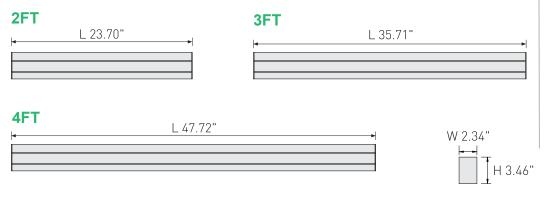
Working Temperature

-4-104°F (-20-40°C)

Certifications

- cULus conforms to UL Std. 1598Cert. to CSA Std. C22.2 No.250.0
- · Suitable for damp locations
 - RoHS compliant

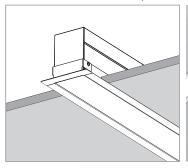
SPECIFICATION

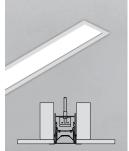




RECESSED IN DRY CEILING

TRIM (Recessed with pendant stem)

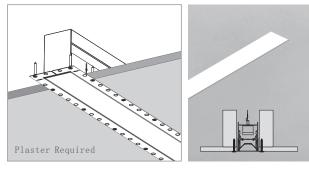




Mounting Kits



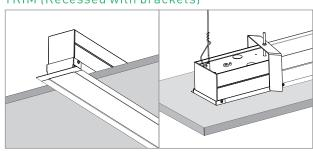
TRIMLESS



Mounting Kits



TRIM (Recessed with brackets)

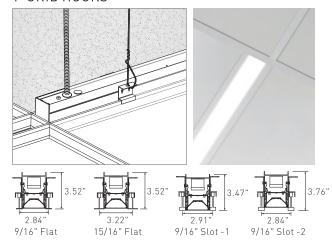


Mounting Kits

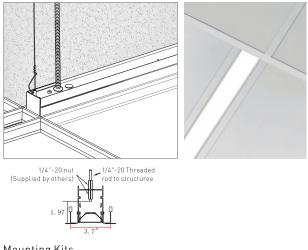


RECESSED IN GRID CEILING

T-GRID HOOKS



FLANGED TRIM



Mounting Kits









Mounting Kits





Ordering Information

xample: MAG1223-SW1-RM-D-FDL 1. Series ✓ MAG 2. Length 06 - 2FT 09 - 3FT 12 - 4FT 24 - 8FT Option - Desired System Length* * Individual fixtures, Runs and Configurations are supplied in nominal lengths to ensure full, even, illumination. If desired runs and configurations are needed, please tell us the details in advance. Then we can prepare the middle run and end run in factory for easy installation, or end user need to modify the standard individual fixtures into middle run and end run. 3. Width 23- 2.3 Inch 4. Driver ✓ Blank - Integral 5. CCT SW- 3000K/3500K/4000K Selectable 1. Default setting is 3500K.

6. Voltage		
☐ 1 - 120-277V		

7. Mounting Options

- RSM Recessed / Suspended / Surface Mounted
- * Please refer to the following accessory table to choose the right mounting kits.

8. Light Distribution

✓ D - 100% Downlight

9. Lens Options

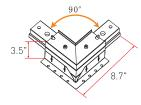
- ☐ FDL Flush Diffused Lens ☐ RGL Regressed Lens
- * FDL is standard. RGL will ask MOQ and long lead time.
- * Continuous run mount is not available for regressed lens.
- * If the joined length exceeds 8ft, only continous Roll-Out Lens can be used.

10. Finish

Blank - White

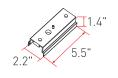
BK - Black

Accessories (ordered separately and field installed)



MAG23-RSM-L

L Shape Mount Bracket for Recessed, Suspended and Surface Mount



MAG23-RSM-LINE

Line Shape Mount Bracket for Recessed, Suspended and Surface Mount



MAG23-ROL¹

Continuous Roll-Out Lens (42')



EBU-H08170²

8W Emergency Battery Back-up for MAX.60W fixture

EBU-H25170²

25W Emergency Battery Back-up for MAX.200W fixture



For Suspended Mount

Drop Ceiling Suspension Mount List











MAG-PMK3-5FT

Aircraft Cable Pendant Mount Kits for Drop Ceiling, with 5ft aircraft cable and 5ft power cord (One set per fixture)

MAG-PMK3-12FT

Aircraft Cable Pendant Mount Kits for Drop Ceiling, with 12ft aircraft cable and 12ft power cord (One set per fixture)

* Suitable for 9/16" and 15/16"Flat Ceiling. If for 9/16" slot ceiling please contact Customer Service.

For Surface Mount



MAG-SMK

Surface and Wall Mount Kits

For Suspended Mount Dry Ceiling Suspension Mount List







MAG-PMK1-5FT

Aircraft Cable Pendant Mount Kits for Dry Ceiling, with 5ft aircraft cable and 5ft power cord (One set per fixture)

MAG-PMK1-12FT

Aircraft Cable Pendant Mount Kits for Dry Ceiling, with 12ft aircraft cable and 12ft power cord (One set per fixture)



AAL-RC-100

Remote Control for Microwave Motion Sensor



MAG-MSW-PM/SM

Microwave Motion Sensor Kits for pendant mount

Notes:

- 1. If the joined length exceeds 8ft, only continous Roll-Out Lens can be used.
- 2. Emergency battery back-up is for ambient temperatures of 32°F -95°F (0 °C -35°C).



Recessed in Dry Ceiling

Trim (recessed with bracket)



MAG0623-RMK-DY-TM-BKT

Trim Recessed with backet 2ft, 2.3" Linear

MAG1223-RMK-DY-TM-BKT

Trim Recessed with backet 4ft, 2.3" Linear

MAG0923-RMK-DY-TM-BKT

Trim Recessed with backet 3ft, 2.3" Linear

* If for 8ft, two sets of MAG1223-RMK-DY-TM-BKT will be needed.

Recessed in Dry Ceiling Trimless



MAG0623/38-RMK-DY-TMS

Trimless Recessed 2ft, 2.3"/3.8" Linear

MAG1223/38-RMK-DY-TMS

Trimless Recessed with backet 4ft, 2.3"/3.8" Linear

MAG0923/38-RMK-DY-TMS

Trimless Recessed 3ft, 2.3"/3.8" Linear

* If for 8ft, two sets of MAG1223/38-RMK-DY-TMS will be needed.

Recessed in Dry or Drop Ceiling

Trim (recessed with Pendant Stem)



MAG0623/38-RMK-DY/DP-TM-STEM

Trim Recessed with pendant stem 2ft. 2.3"/3.8" Linear

MAG1223/38-RMK-DY/DP-TM-STEM

Trim Recessed with pendant stem 4ft, 2.3"/3.8" Linear

MAG0923/38-RMK-DY/DP-TM-STEM

Trim Recessed with pendant stem 3ft, 2.3"/3.8" Linear

* If for 8ft, two sets of MAG1223/38-RMK-DY/DP-TM-STEM will be needed.

Recessed in Drop Ceiling

Trimless (T-grid Hooks)





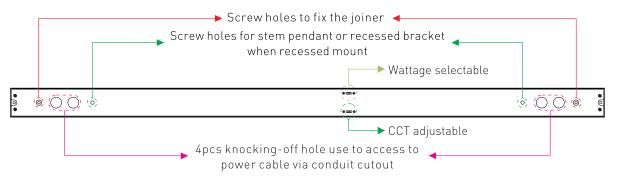




MAG23/38-RMK-DP-TMS

T-grid Recessed Kits for 2.3"/3.8" Magic Linear

Mounting Location

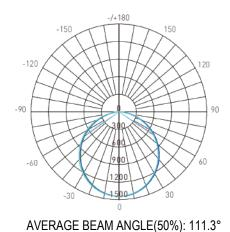




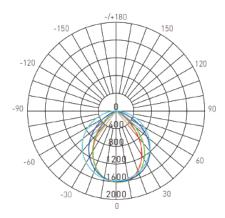
PHOTOMETRY

All published luminaire photo metric testing performed to IESNA LM-79-08 standards by a NVLAP certified laboratory. IESNA LM-79-08 specifies the entire luminaire as the source resulting in a fixture efficiency of 100%. Result may vary per actual order.

With Flush Diffused Lens



With Regressed Lens



AVERAGE BEAM ANGLE(50%): 92.7°

PERFORMANCE DATA

Lumen values are measured by third party certified laboratories performed in accordance with IESNA LM-79-08 as well as Lighting Facts listed.

Flush Diffused Lens



Regressed lens



	Lumen Package		
Lens	High	Medium	Low
Flat lens	1000lm/ft, 10W/ft	750lm/ft, 7.5W/ft	500lm/ft, 5W/ft
Regressed	800lm/ft, 10W/ft	600lm/ft, 7.5W/ft	400lm/ft, 5W/ft
Width	2.3"	2.3"	2.3"
Wattage	10W/15W/20W@2FT 15W/20W/30W@3FT 20W/30W/40W@4FT 40W/60W/80W@8FT		

Notes:

Above are subjuect to 3500K.

All efficacy is $\pm 5\%$ base on different CCT and wattage. Check the IES file to gain the accurate data .



Five year limited warranty.