

Project Name_	
Product Code_	
SKU No	
Лето	
Data	



# **ARRAY LED AREA LIGHT**



# PRODUCT DESCRIPTION

The robust Array LED Area Light features a die-cast aluminum heatsink and sophisticated mechanical design. First-class chip features lighting efficiency up to 155LPW. Available in popular IES distribution type include Type II, III, IV and V. Various mounting options, photocontrol, motion sensor, and high voltage of 347/480 are available. The Array led area light is ideal for parking lots, roadways, auto dealerships, and field lighting.

### FEATURE

- High efficiency up to 155LPW
- IES distribution Types II, III, IV& V
- Various mounting options
- Photocell, sensor, 7pin receptacle
- 10kA surge protection included

## **S**PECIFICATION

### 100W/150W

Net Weight: 9.04 lbs

## ELECTRICAL SYSTEM

- Input Voltage: 120-277V, 347V/ 480V 50/60Hz
- Minimum Ambient -40°F, maximum ambient 104°F
- Power Factor: > 0.9 @120Vac
- Total Harmonic Distortion: < 20%
- Integral 10KV surge suppression
  protection standard

### PERFORMANCE

### CRI

70 is standard 80 is optional

CCT

### 3000K v 4000K v 5000K

Dimming

1-10V Dimming Standard

**Projected Lifetime** 

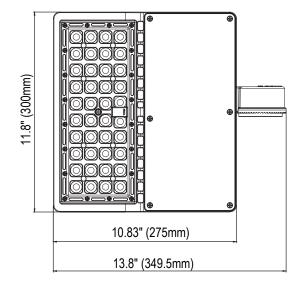
L70 - 154,000 Hours

Working Temperature

-40-104°F (-40-40°C)

### Certifications

- cUL Listed
- DLC Premium Listed
- IP65 rated
- RoHS compliant

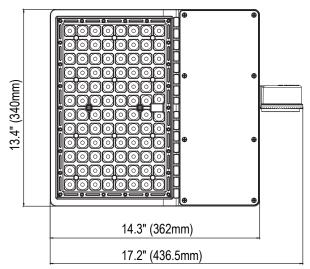


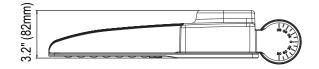
3.2" (82mm)



#### 200W/240W

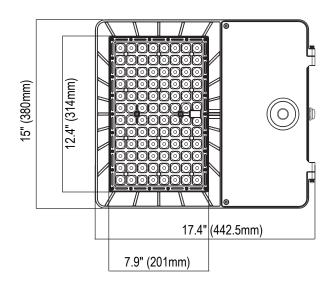
Net Weight: 12.68 lbs

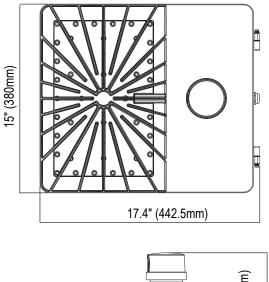


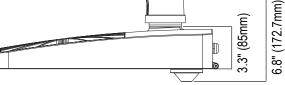


#### 300W

Net Weight: 15.65 lbs









# Ordering Information Example: ARY100501-IV

Name	Watts	ССТ	Voltage	Controls	Distribution	Finish	
ARY	<b>100</b> - 100 Watts	<b>30</b> - 3000K	<b>1</b> - 120-277V	Blank - None	II - Type II	Standard	
	150 - 150 Watts	<b>40</b> - 4000K	<b>6</b> - 347V/480V <sup>1</sup>	PC - Photoelectric Control	III - Type III	Blank - Black	
	200 - 200 Watts	<b>50</b> - 5000K		7P - 7 Pin PE Receptacle	IV - Type IV		
	240 - 240 Watts				MSW - Microwave Motion	V - Type V	Optional*
	<b>300</b> - 300 Watts			Sensor <sup>2</sup>		AL - Aluminum Silver	
						BZ - Bronze	
						WH-White	
						(See Notes)	

#### Note:

- 1. If choose 347/480V, please do not choose photoelectric control.
- 2. Motion sensor is only for 120-277V. For mounting height 40ft (12m) max. Dimming default setting is dimming to 30% and none Cut Off. Besides, daylight sensor default setting is 30lux. Other dimming levels and ON/OFF function can be set by the remote controller RC-100.
- \* Standard Finish is black. Additional charge will apply for optional finish.

### Accessories (ordered separately/field install)





ARY-S/RAR-S Square and Round pole Arm for 100/150/200/240W Array Area Light



ARY-SAR-L Square pole Arm for 300W Array Area Light





ARY-RAR-L Round pole Arm for 300W Array Area Light



ARY-SF-L Slip Fitter for 300W Array Area Light

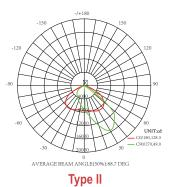


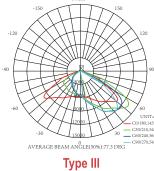
ARY-TR-L Trunnion for 300W Array Area Light

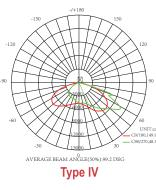


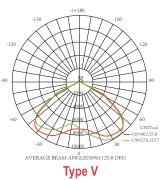
### **P**HOTOMETRY

All published luminaire photometric testing performed to IESNA LM-79-08 standards by a NVLAP certified laboratory.















100-240W Sensor & Photocontrol available 300W with Sensor

300W with Photocontrol

## PERFORMANCE DATA

### LUMEN OUTPUT

Lumen values are measured by third party certified laboratories performed in accordance with IESNA LM-79-08 as well as Lighting Facts listed.

Watts	Measured Watts	Lumen A Output	AC Input 277V	CRI	ССТ	Dist. Type	LPW
100W	100W	15,000lm	0.36A	>70	5000K	Type V	150
150W	/ 149W	22,500lm	0.54A	>70	5000K	Type V	151
200W	200W	31,000lm	0.72A	>70	5000K	Type V	155
240W	240W	35,760lm	0.87A	>70	5000K	Type V	149
300W	299W	43,950lm	1.08A	>70	5000K	Type V	147

#### \* The test results are based on initial stage and with AC277V input.

\* For 4000K fixtures, use 0.94 multiplier; For 3000K fixtures, use 0.90 multiplier.

#### Lumen Ambient Temperature (LAT) Multipliers

Use these factors to determine relative lumen output for average ambient temperature from -40-104 $^{\circ}$ F (-40-40 $^{\circ}$ C).

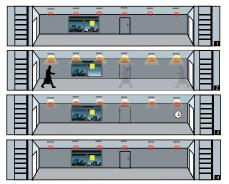
Am	nbient	
Celsius	Fahrenheit	Multiplier
0	32	1.02
10	50	1.01
20	68	1.00
25	77	1.00
30	86	1.00
40	104	0.99



System Wattage	Max THD (%)	Power Factor(at 120Vac)	Power Efficiency	Replaces/Equiv. (MH/HPS)
100W	20	>0.9	93%	250W
150W	20	>0.9	93%	400W
200W	20	>0.9	93%	600W
240W	20	>0.9	93%	750W
300W	20	>0.9	93%	1000W

# PIR DIMMING SENSOR FUNCTION

The sensor is an innovative motion sensor, switch on the light on detection of movement, and switch off after a hold time when there is no motion detected.



- 1. No motion detected, all lamps switch off.
- 2. Any movement is detected from any direction, all lampssynchronously switch on.
- 3. No motion is detected in detection area, all lamps synchronously dim to a low light level after hold time.
- 4. After stand-by period, the lamps switch off if no movement is detected in the detection zone.

Note: if you choose STAND-BY DIM is 0, the stand-by period is 0, it is ON/OFF function.

# PHOTOCELL FUNCTION



The light switches on at 100% when there is movement detected.



space is occupied.

21:10

The light dims to stand-by level after the hold-time.

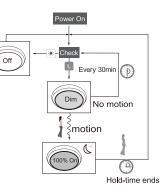


The light remains in dimming level at night.



The light automatically turns on at 10% when natural light is insuffcient (no motion).





When the natural light level exceeds setpoint

off to light, the light will turn off even if when the



# PIR DIMMING SENSOR SETTING DBI823-B-D (120-277V)

By selecting the combination on the DIP switch, sensor data can be precisely set for each specific application. The sensor setting also can be done by a remote control (RC-100) which need to be bought separately.

1	2	
Ą	Ŷ	20%
Ą	Î	50%
Î	Ŷ	75%
Î	Î	100%

#### Sensitivity

Sensitivity can be reduced by selecting the combination on the DIP switches to fit precisely each application .

Default Setting: 100%

3	4	
Ŷ	Ŷ	10 S
Ŷ	Î	1 Min
Î	Ŷ	5 Min
Î	Î	15 Min

### Hold time

Refers to the time period the lamp remains at 100% illumination after no motion detected.

**Default Setting: 1min** 

Daylight sensor

brightness threshold. Default Setting: 30lux

5	6	
Å	Ŷ	*
Ŷ	Ŷ	10 Lux
Ŷ	Ŷ	30 Lux
Î	Ŷ	50 Lux

7	8	
Ŷ	Ą	0%
Ŷ	Î	10%
Ŷ	Ą	30%
Î	Î	50%

9	10	
Ŷ	Ŷ	+ ∞
Ŷ	Ŷ	1 Min
Î	Ŷ	30 Min
Î	Î	60 Min

#### Stand-by dimming level

The low light level you would like to have after the hold time in the long absence of people. **Default Setting: 30%** 

The sensor can be set to only allow the lamp to illuminate below a defined ambient

#### Stand-by time

Refers to the time period the lamp remains at a low light level before it completely switches off in the long absence of people. When set to" + $\infty$ " mode, the low light is maintained until motion is detected

Default Setting: +∞

### **B**UG Rating

Performed to IESNA LM-79-08 standards by a NVLAP accredited laboratory

Model	BUG Rating	Model	BUG Rating	Model	BUG Rating
ARY100401-II	B3-U0-G2	ARY150401-IV	B3-U0-G3	ARY300501-II	B4-U0-G3
ARY100401-III	B3-U0-G2	ARY200401-IV	B4-U0-G3	ARY300501-III	B4-U0-G3
ARY100401-IV ARY100401-V	B3-U0-G2 B3-U0-G1	ARY240401-IV	B4-U0-G3	ARY300501-IV ARY300501-V	B4-U0-G4 B5-U0-G1

### Warranty

Five year limited warranty.

#### Specifications subject to change without notice.

1135 Thomas Busch Highway, Pennsauken, NJ 08110 ©2019 ABOVE ALL Lighting, Inc. All rights reserved