

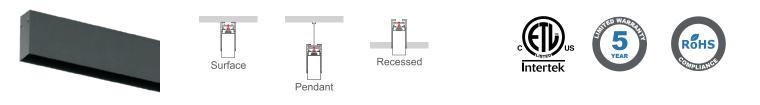
Project Name	
Product Code	
SKU No	
Memo	
Data	

MAG SERIES STRAIGHT MAGNETIC TRACK SYSTEM

3.0" (76mm)

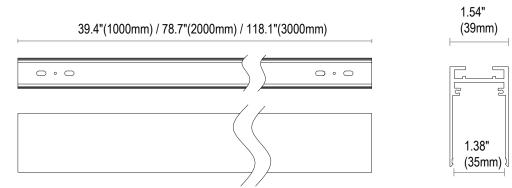
The ultimate in modern aesthetics. It isn't just about track rail, it's also about creating unique lighting configurations. Thanks to different types of corners, the geometrical possibilities really are endless. Even after installation, the MAG magnetic track rails mean you can change the lighting configuration whenever and however you want.

MAGNETIC TRACK PROFILE



GENERAL SPECIFICATION

Material	Aluminum
Color	RAL9004 Black/RAL 9003 White
Input Voltage	24Vdc
Input Current	8A Max



DIMENSION

PACKAGE NFORMATION

Item	Qty/Ctn(pcs)	N.W/Ctn(kgs)	G.W/Ctn(kgs)	L*W*H(cm)
1 Meter profile	6	10.8	12	105*21*20.5
2 Meter profile	6	21.6	23.5	205*21*20.5
3 Meter profile	3	16.2	18	305*21*11.5

1135 Thomas Busch Highway, Pennsauken, NJ 08110 ©2019 ABOVE ALL Lighting, Inc. All rights reserved



Ordering Information Example: MTS1M-24V-BK

Series	Length ¹	- Voltage	Installation	- Frame Finish
MTS -Magnetic	1M -39"	- 24V-24Vdc ²	Need to order and ship separately ³	- BK -Black ⁴
Track Profile	2M -79"		PMK - Pendant Mount Kits	Optional
	3M -118"		SMK- Surface Mount Kits	WH -White ⁴
			RMK- Recessed Mount Kits	

Notice:

1. Custom track length is optional. If for special track length and pattern demand, please contact Customer Service. Continuous run mount can't exceed 50 meters, otherwise voltage drop will occur.

- 2. 24V constant voltage LED drivers can be choosed in the following driver list or supplied by customer. The total fixture wattages can't exceed 300W.
- 3. Different mounting kits need to be bought separately. Please check the details in the following accessory list.
- 4. Black finish is standard. Custom color is available for a premium setup fee. Consult customer service for additional information.

ACCESSORIES (ORDER AND SHIP SEPARATELY)





MOUNTING

Receessed kit	Pendant kit-A	Pendant kit-B
Sandy Black Sandy White	Sandy Black Sandy White	Sandy Black Sandy White
Recess mounting kit f magnetic track.	for Suspension 1.2meters with electrical wire (1 pc).	Suspension 1.2meters(1pc)
MTS-RM-BK	MTS-PM-A-BK	MTS-PM-B-BK
* 2 pieces per set.		
Track connector	Power plate 65mm	Surface Mount Kits
Sandy Black Sandy White	Sandy Black Sandy White	Sandy Black Sandy White
Profile connection	n. Electric connection, wit pins.	h 2
		and the second s
MTS-CNCT-BK	MTS-PP-65-BK	MTS-SM-BK
* The track connector must be worked toget	ther with power plate	Surface mounted for magnetic track,includes 4pcs
Track cover	Driver box	Track bridge
Sandy Black Sandy White	Sandy Black Sandy White	Sandy Black Sandy White
Track cover 1 me	eter	Current:Max 8A,
		Power:Max 200W
MTS-COVER-BK	MTS-DBOX-BK	MTS-TB-BK



MAGNETIC TRACK PROFILE RECESSED WITH FLANGE



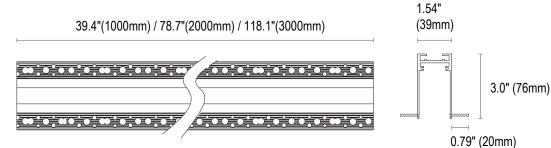




GENERAL SPECIFICATION

MaterialAluminumColorRAL9004 Black/RAL 9003 WhiteInput Voltage24VdcInput Current8A Max

DIMENSION



PACKAGE NFORMATION

Item	Qty/Ctn(pcs)	N.W/Ctn(kgs)	G.W/Ctn(kgs)	L*W*H(cm)
1 Meter profile	6	11.7	12.6	105*36*22
2 Meter profile	6	23.4	24.1	205*36*22
3 Meter profile	3	17.4	19.2	305*36*12

Ordering Information Example: MTS-RF-1M-24V-BK

Series	Length ¹	- Voltage	Installation	- Frame Finish
MTS-RF -Magnetic	1M -39"	- 24V-24Vdc ²	Blank - Recessed with flange	- BK -Black ³
Track Profile Recessed with Flange	2M -79" 3M -118"			Optional WH -White ³

Notice:

- 1. Custom track length is optional. If for special track length and pattern demand, please contact Customer Service. Continuous run mount can't exceed 50 meters, otherwise voltage drop will occur.
- 2. 24V constant voltage LED drivers can be choosed in the following driver list or supplied by customer. The total fixture wattages can't exceed 300W.
- 3. Black finish is standard. Custom color is available for a premium setup fee. Consult customer service for additional information.



ACCESSORIES (ORDER AND SHIP SEPARATELY)

CORNER L Corner **Inner Corner** Sandy Black Sandy White Sandy Black Sandy White 109mn MTS-RF-LC-BK MTS-RF-IC-BK **T** Corner **Outter Corner** Sandy Black Sandy White Sandy Black Sandy White 0 **MTS-RF-TC-BK** MTS-RF-OC-BK MOUNTING **Track connector Track cover Driver box** Sandy Black Sandy Black Sandy White Sandy White Sandy Black Sandy White Empty box. Profile connection. Track cover 1 meter _____ 1000mm 130mm ~ (3) 0 • • • • 0 3mm **MTS-CNCT-BK** MTS-RF-COVER-BK **MTS-DBOX-BK** Track bridge Sandy Black Sandy White



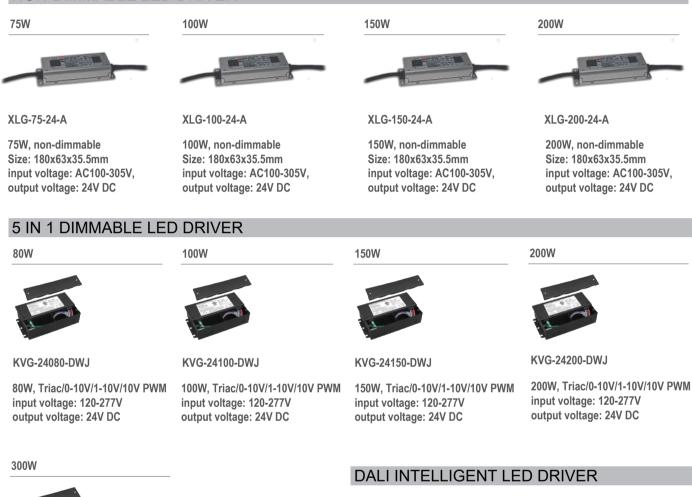
Current:Max 8A,Power:Max 200W

MTS-TB-BK



CONSTANT VOLTAGE LED DRIVER LIST (ORDER AND SHIP SEPARATELY)

NON-DIMMABLE LED DRIVER





KVG-24300-DWJ

300W, Triac/0-10V/1-10V/10V PWM input voltage: 120-277V output voltage: 24V DC

100W



LM-100-24-G1D2

100W, DALI-2, Push DIM Size: 352×43×30mm(L×W×H) input voltage: AC120-277V, output voltage: 24V DC



DOT SERIES MAGNETIC TRACK LIGHT

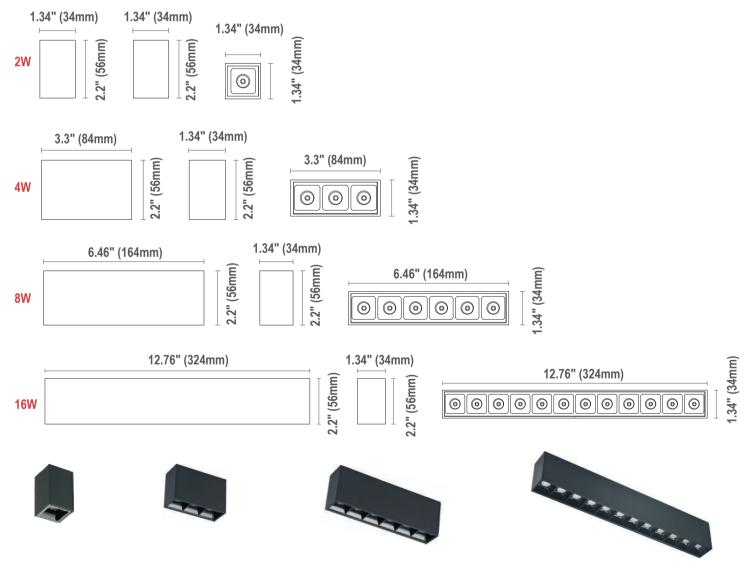
GENERAL SPECIFICATION

The dot series is ideal for spot lighting. This design features a deep antiglare spot lens that allows for multiple beam angles, and is available in different wattages and lengths with elegant clean body

Beam angle: 12/34/48° CCT: 2700K/3000K/4000K CRI: RA90 DIM: Triac,0/1-10V, Installation: Magnetic Environment: Indoor



DIMENSION



1135 Thomas Busch Highway, Pennsauken, NJ 08110 ©2019 ABOVE ALL Lighting, Inc. All rights reserved



Ordering Information Example: DOT04-3090-24V-34-MTM-BK

Series	Watts	_ CCT&CRI	- Voltage	Beam Angle	Installation	- Finish
DOT	02 - 2W/ 1.34" 04 - 4W/ 3.3"	2790 - 2700K 90Ra 3090 - 3000K 90Ra	24V -24Vdc ¹	12 - 12 degree 34 - 34 degree	MTM - Magnetic Track Mount	BK -Black ²
	08 - 8W/ 6.46" 16 - 16W/ 12.76"	4090 - 4000K 90Ra		48 - 48 degree		

Notice:

48°

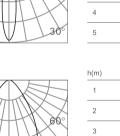
60

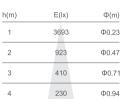
1. The fixture is used for 24V magnectic track system.

2. Standard Finish is black. Custom colors might be available for an additional fee. Please check with Customer Service for more information.

PHOTOMETRY

All published luminaire photometric testing performed to IESNA LM-79-08 standards by a NVLAP certified laboratory.





147

E(lx)

778

194

86

48

31

Φ1.18

Φ(m)

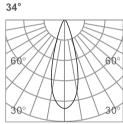
Φ0.91

Φ1.82

Φ2.73

Ф3.64

Φ4.55



h(m)	E(lx)	Φ(m)
1	1238	Ф0.61
2	309	Φ1.22
3	137	Φ1.83
4	77	Φ2.44
5	49	Φ3.05

PERFORMANCE DATA

Lumen values are estimated with LED data sheet.

4

5

Watts	Lumen Output	CRI	Beam Angle	ССТ	LPW
2	120	90	34°	3000K	60
4	380	90	34°	3000K	95
8	730	90	12°/34°/48°	3000K	92
16	1430	90	12°/34°/48°	3000K	89



LIN SERIES MAGNETIC TRACK LIGHT

GENERAL SPECIFICATION

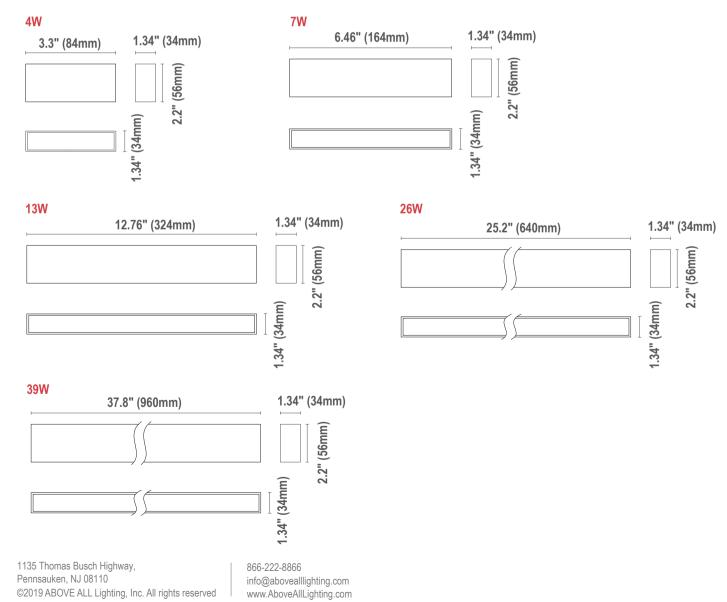
The LIN series is a linear lighting solution designed to work with our Magnetic Track System. It features a low glare diffused lens and is available in several different wattage/ length combinations all housed in an elegant body.

CCT: 2700K/3000K/4000K CRI: RA90 Lens: Diffused DIM: Triac,0/1-10V, Installation: Magnetic Environment: Indoor





DIMENSION





Ordering Information Example: LIN04-3090-24V-DL-MTM-BK

Series	Watts	- CCT&CRI	- Voltage	Lens	Installation	- Finish
LIN	04 - 4W/3.3" 07 - 07W/6.46"	2790 - 2700K 90Ra 3090 - 3000K 90Ra	24V -24Vdc ¹	DL - Diffused Lens	MTM - Magnetic Track Mount	BK -Black ²
	13 - 13W/12.76"	4090 - 4000K 90Ra				
	26 - 26W/25.2"					
	39 - 39W/37.8"					

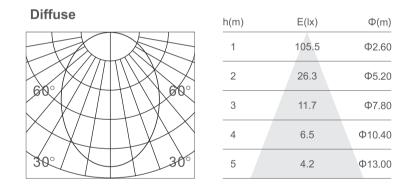
Notice:

1. The fixture is used for 24V magnectic track system.

2. Standard Finish is black. Custom colors might be available for an additional fee. Please check with Customer Service for more information.

PHOTOMETRY

All published luminaire photometric testing performed to IESNA LM-79-08 standards by a NVLAP certified laboratory.



PERFORMANCE DATA

Watts	Lumen Output	CRI	Lens	ССТ	LPW
4	220	90	Diffused	3000K	50
7	490	90	Diffused	3000K	70
13	900	90	Diffused	3000K	69
26	1720	90	Diffused	3000K	66
39	2550	90	Diffused	3000K	65



FOLD SERIES MAGNETIC TRACK LIGHT

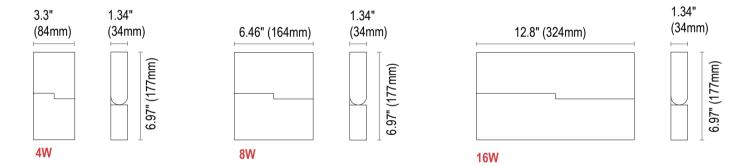
GENERAL **S**PECIFICATION

The fold series can be used as a spotlight or a wall washer. The elegant design comes with either an antiglare spotlight lens which is available in several beam angles, or a soft diffused lens. The Fold series also features a adjustable head with 90° range of motion, and mounts on our 24V magnetic track system.

Beam angle: 12/34/48° CCT: 2700K/3000K/4000K CRI: RA90 DIM: Triac,0/1-10V, Installation: Magnetic Environment: Indoor







Ordering Information Example: FOLD04-3090-24V-DL-MTM-BK

Series	Watts	- CCT&CRI	- Voltage	Lens	Installation	- Finish
FOLD	04 - 4W 08 - 08W 16 - 16W	- 2790 - 2700K 90Ra 3090 - 3000K 90Ra 4090 - 4000K 90Ra	- 24V -24Vdc ¹	 12 - 12 degree 34 - 34 degree 48 - 48 degree DL - Diffused 	MTM - Magnetic Track Mount	- BK -Black ² Optional WH -White ²
				Lens		

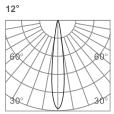
Notice:

1. The fixture is used for 24V magnectic track system.



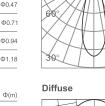


All published luminaire photometric testing performed to IESNA LM-79-08 standards by a NVLAP certified laboratory.

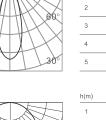


48°






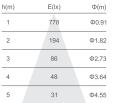
34°

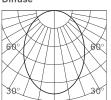


h(m)

1







n(m)	E(lx)	Φ(m)
1	105.5	Φ2.60
2	26.3	Φ5.20
3	11.7	Φ7.80
4	6.5	Ф10.40
5	4.2	Φ13.00

E(lx)

1238

309

137

77

49

Φ(m)

Φ0.61

Φ1.22

Φ1.83

Φ2.44

Φ3.05

PERFORMANCE DATA

Lumen values are estimated with LED data sheet.

Watts	Lumen Output	CRI	Lens	ССТ	LPW
4	380	90	12/34/48°	3000K	95
8	790	90	12/34/48°	3000K	98
16	1550	90	12/34/48°	3000K	97
4	280	90	Diffused	3000K	70
8	500	90	Diffused	3000K	63
16	980	90	Diffused	3000K	61



CYLINDER SPOT SERIES MAGNETIC TRACK LIGHT

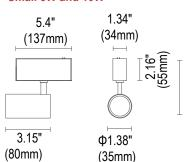
GENERAL SPECIFICATION

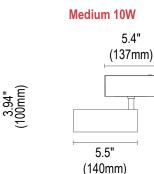
Two sizes with three different beam angles. Junction arm integrated in the spotlight's body to keep the barycentre aligned with the track. This junction arm allows 360° rotation in horizontal direction and 90° rotation in vertical direction.

CCT: 2700K/3000K/4000K CRI: RA90 DIM: Triac,0/1-10V, Installation: Magnetic Environment: Indoor

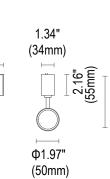


Small 5W and 10W

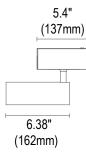




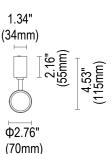
5.4"



Large 20W



5mm)



Ordering Information Example: CSS10-3090-24V-30-MTM-BK

Series	Size	Watts	- CCT&CRI	- Voltage	Lens	Installation	- Finish
CS	S - Small	05 - 5W 2X5 - 2X5W	- 2790 - 2700K 90Ra 3090 - 3000K 90Ra	- 24V-24Vdc1	20 - 20 degree 30 - 30 degree	MTM - Magnetic Track Mount	- BK -Black ²
			4090 - 4000K 90Ra		40 - 40 degree		
	M-Medium	10 - 10W			18 - 18 degree		
	L - Large	20 - 20W			24 - 24 degree		
					36 - 36 degree		

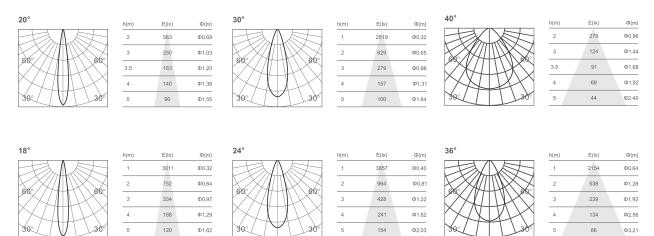
Notice:

1. The fixture is used for 24V magnectic track system.





All published luminaire photometric testing performed to IESNA LM-79-08 standards by a NVLAP certified laboratory.



PERFORMANCE DATA

Watts	Lens	Lumen Output	CRI	ССТ	LPW
5	20/30/40°	440	90	3000K	88
10	20/30/40°	880	90	3000K	88
10	18/24/36°	780	90	3000K	78
20	18/24/36°	1450	90	3000K	72



ROUND SPOT SERIES MAGNETIC TRACK LIGHT

GENERAL SPECIFICATION

The Round Spot series is available in two sizes and is designed to work with our Magnetic Track System. The junction arm is integrated in the Spots body, keeping the body centered on the track while allowing for 360° rotation along the horizontal plane and 90° rotation along the vertical plane. The fixture is available in three beam angles.

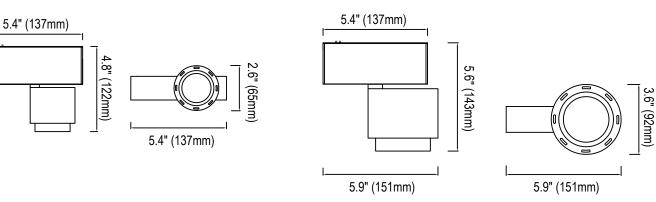
CCT: 2700K/3000K/4000K CRI: RA90 DIM: Triac,0/1-10V, Installation: Magnetic Environment: Indoor

DIMENSION

Small 8W







Large 15W

Ordering Information Example: RSS08-3090-24V-30-MTM-BK

Series	Size	Watts	- CCT&CRI	- Voltage	Lens	Installation	- Finish
RS	S - Small	08 - 8W	- 2790 - 2700K 90Ra 3090 - 3000K 90Ra	- 24V -24Vdc ¹	10 - 10 degree 20 - 20 degree	MTM - Magnetic Track Mount	- BK -Black ² Optional
	L - Large	15 - 15W	4090 - 4000K 90Ra		30 - 30 degree		WH - White ²

Notice:

1. The fixture is used for 24V magnectic track system.





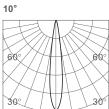


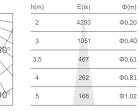
Small Spot 8W

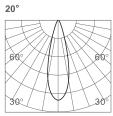
Large Spot 15W

PHOTOMETRY

All published luminaire photometric testing performed to IESNA LM-79-08 standards by a NVLAP certified laboratory.

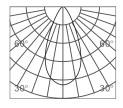


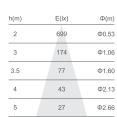




h(m)	E(lx)	Φ(m)		
1	2675	Φ0.26		
2	668	Φ0.53		
3	297	Φ0.80		
4	167	Φ1.06		
5	107	Φ1.33		

30°





PERFORMANCE DATA

Watts	Lens	Lumen Output	CRI	CCT	LPW
8	10/20/30°	400	90	3000K	50
15	10/20/30°	900	90	3000K	60



SQUARE SPOT SERIES MAGNETIC TRACK LIGHT

GENERAL **S**PECIFICATION

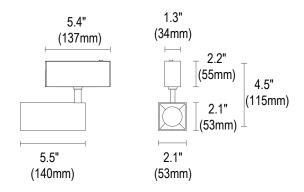
Square shape with three different beam angles. The junction arm is integrated in the Spots body, keeping the body centered on the track while allowing for 360° rotation along the horizontal plane and 90° rotation along the vertical plane.





CCT: 2700K/3000K/4000K CRI: RA90 DIM: Triac,0/1-10V, Installation: Magnetic Environment: Indoor

DIMENSION



Ordering Information Example: SS10-3090-24V-24-MTM-BK

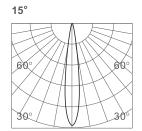
Series	Watts	_ CCT&CRI	- Voltage	Lens	Installation	- Finish
SS	10 - 10W	- 2790 - 2700K 90Ra	- 24V-24Vdc1	18 - 18 degree	MTM - Magnetic	- BK -Black ²
		3090 - 3000K 90Ra		24 - 24 degree	Track Mount	Optional
		4090 - 4000K 90Ra		36 - 36 degree		WH -White ²

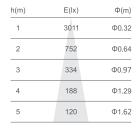
Notice:

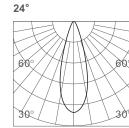
1. The fixture is used for 24V magnectic track system.



All published luminaire photometric testing performed to IESNA LM-79-08 standards by a NVLAP certified laboratory.







h(m)	E(lx)	Φ(m)
1	3857	Φ0.40
2	964	Φ0.81
3	428	Φ1.22
4	241	Φ1.62
5	154	Φ2.03





PERFORMANCE DATA

Watts	Lens	Lumen Output			LPW
10	18/24/36°	600	90	3000K	60

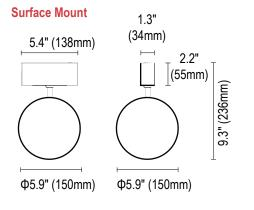


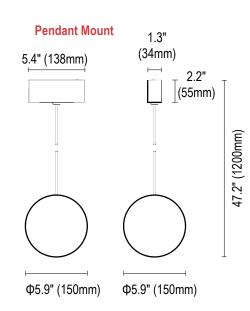
GLOWBALL SERIES MAGNETIC TRACK LIGHT

GENERAL **S**PECIFICATION

Our Glowball Series Magnetic Track Light is designed for decorative and general lighting. The diffuse spherical glass lens yields a smooth uniform light output, and the fixture is available as both a pendant or surface mounted to our 24V magnetic track system.

CCT: 2700K/3000K/4000K CRI: RA90 DIM: Triac,0/1-10V, Installation: Magnetic Environment: Indoor





Ordering Information Example: GBL05-3090-24V-PM-BK

Series	Watts	- CCT&CRI	- Voltage	Lens	Installation	- Finish
GBL	05 - 5W	- 2790 - 2700K 90Ra 3090 - 3000K 90Ra 4090 - 4000K 90Ra	- 24V -24Vdc ¹	Blank - Diffused	 SM - Surface Magnetic Track Mount PM - Pendant Magnetic Track Mount 	- BK -Black ² Optional WH -White ²

Notice:

1. The fixture is used for 24V magnectic track system.





Surface Magnetic Track Mount

Pendant Magnetic Track Mount



PHOTOMETRY

All published luminaire photometric testing performed to IESNA LM-79-08 standards by a NVLAP certified laboratory.

2700K 80Ra

Diffuse	h(m)	E(lx)	Ф(m)
	1	24	Φ2
	2	6	Ф4
	3	2	Φ6
	4	1	Ф8
302 30°	5	0.9	Ф10

PERFORMANCE DATA

Watts	Lens	Lumen Output	CRI	ССТ	LPW
5	Diffused	290	90	3000K	58



CYLINDER PENDANT SERIES MAGNETIC TRACK LIGHT

GENERAL SPECIFICATION

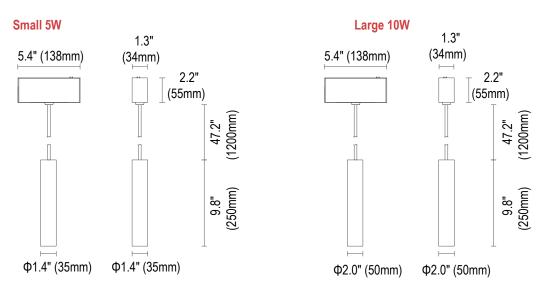
Elegent body coating and antiglare cover. Thanks to the length adjustable cable, the magnetic pendant works smooth in different spaces. Comfortable lighting without glare. Minimal glare and multiple light beams.

CCT: 2700K/3000K/4000K CRI: RA90 DIM: Triac,0/1-10V, Installation: Magnetic Environment: Indoor





DIMENSION



Ordering Information Example: CYLP05-3090-24V-30-MTM-BK

Series	Watts	- CCT&CRI	- Voltage	Lens	Installation	- Finish
CYLP	05 - 5W	- 2790 - 2700K 90Ra	- 24V -24Vdc ¹	20 - 20 degree	MTM - Magnetic Track Mount	- BK -Black ²
		3090 - 3000K 90Ra		30 - 30 degree		Optional
		4090 - 4000K 90Ra		40 - 40 degree		WH -White ²
	10 - 10W			18 - 18 degree		
				24 - 24 degree		
				36 - 36 degree		

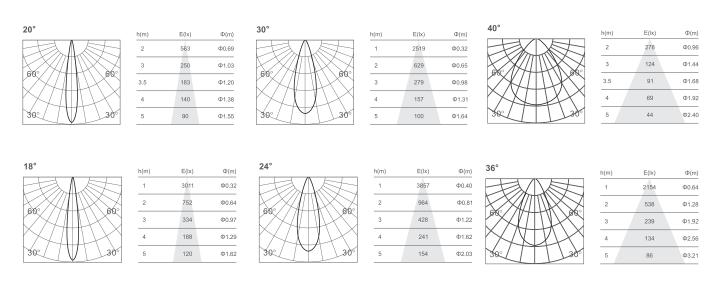
Notice:

1. The fixture is used for 24V magnectic track system.





All published luminaire photometric testing performed to IESNA LM-79-08 standards by a NVLAP certified laboratory.



PERFORMANCE DATA

Lumen values are estimated with LED data sheet.

Watts	Lens	Lumen Output	CRI	ССТ	LPW
5	20/30/40°	440	90	3000K	88
10	18/24/36°	780	90	3000K	78



ADJUSTABLE RING SERIES MAGNETIC TRACK LIGHT

GENERAL **S**PECIFICATION

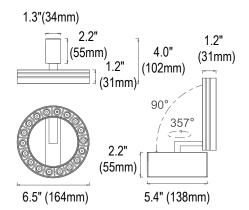
90 degree foldable and elegant circle design. Three different anti-glare spot lens and diffused glare lens to achieve multiple light beams.

Therefore the second se

CCT: 2700K/3000K/4000K CRI: RA90 DIM: Triac,0/1-10V, Installation: Magnetic Environment: Indoor

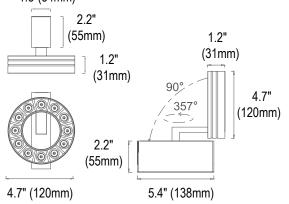
DIMENSION

18W with Spot Lens



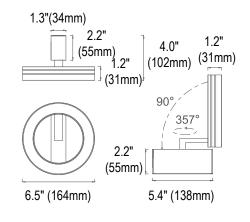
12W with Spot Lens

1.3"(34mm)

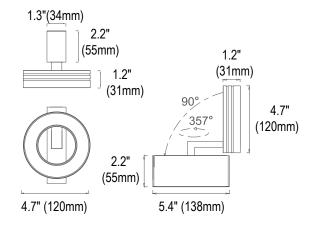


6.5" (164mm)

18W with Diffused Lens



12W with Diffused Lens





Ordering Information Example: ADJR18-3090-24V-34-MTM-BK

Series	Watts	- CCT&CRI	- Voltage	Lens	Installation	- Finish
ADJR	12 - 12W 18 -18W	- 2790 - 2700K 90Ra 3090 - 3000K 90Ra 4090 - 4000K 90Ra	- 24V-24Vdc1	Blank - Diffused 20 - 20 degree 34 - 34 degree	MTM - Magnetic Track Mount	- BK -Black ² Optional WH -White ²
				48 - 48 degree		

Notice:

1. The fixture is used for 24V magnectic track system.

2. Standard Finish is black. Custom colors might be available for an additional fee. Please check with Customer Service for more information.

PERFORMANCE DATA

Lumen values are estimated with LED data sheet.

Watts	Lens	Lumen Output	CRI	ССТ	LPW
12	Diffused	650	90	3000K	54
12	20/34/48°	1150	90	3000K	95
18	Diffused	950	90	3000K	53
18	20/34/48°	1750	90	3000K	97



With Spot Lens



With Diffused Lens



METEOR PENDANT SERIES MAGNETIC TRACK LIGHT

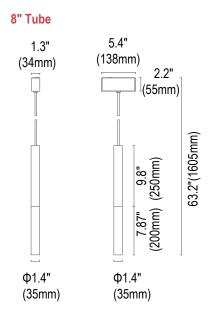
GENERAL **S**PECIFICATION

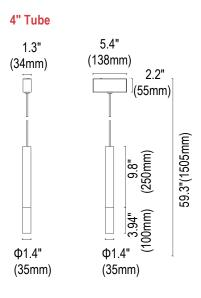
Not only for decoration, it's professional in atmosphere creation by precious light control. Thanks to the length adjustable cable, the magnetic pendant works smooth in different spaces. Comfortable lighting without glare.

CCT: 2700K/3000K/4000K CRI: RA90 DIM: Triac,0/1-10V, Installation: Magnetic Environment: Indoor



DIMENSION





Ordering Information

Example: MET8-05-3090-24V-DL-MTM-BK

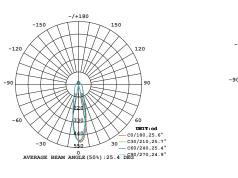
Series	Tube Length	- Watts	- CCT&CRI	- Voltage	Lens	Installation	- Finish
MET	4 - 4" 8 - 8"	05 - 5W	- 2790 - 2700K 90Ra 3090 - 3000K 90Ra	- 24V -24Vdc ¹	DL - Diffused	MTM - Magnetic Track Mount	- BK -Black ²
	•		4090 - 4000K 90Ra				Optional WH -White ²

Notice:

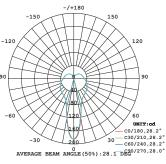
1. The fixture is used for 24V magnectic track system.



All published luminaire photometric testing performed to IESNA LM-79-08 standards by a NVLAP certified laboratory.



MET4



MET8

PERFORMANCE DATA

Watts	Tube Length	Lumen Output	CRI	ССТ	LPW
5	10cm	460	90	3000K	92
5	20cm	460	90	3000K	92



BELL PENDANT SERIES MAGNETIC TRACK LIGHT

GENERAL **S**PECIFICATION

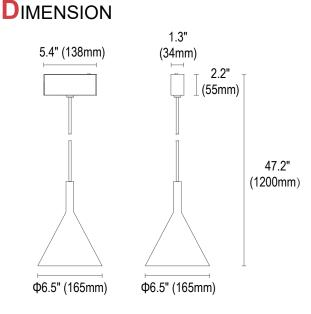
The bell pendant is for decoration and general lighting. Elegant body coating. 65° beam angle. Comfortable lighting without glare. Thanks to the length adjustable cable, the magnetic pendant works smooth in different spaces.

CCT: 2700K/3000K/4000K CRI: RA90 DIM: Triac,0/1-10V, Installation: Magnetic Environment: Indoor









Ordering Information Example: BEL10-3090-24V-65-MTM-BK

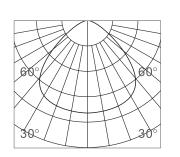
Series	Watts	- CCT&CRI	- Voltage	Lens	Installation	- Finish
BEL	10 - 10W	- 2790 - 2700K 90Ra 3090 - 3000K 90Ra 4090 - 4000K 90Ra	- 24V -24Vdc ¹	65 - 65 degree	MTM - Magnetic Track Mount	- BK -Black ² Optional WH -White ²

Notice:

1. The fixture is used for 24V magnectic track system.



All published luminaire photometric testing performed to IESNA LM-79-08 standards by a NVLAP certified laboratory.



h(m)	E(lx)	Φ(m)
1	500	Φ1.20
2	125	Φ2.40
3	55.6	Ф3.60
4	31.2	Φ4.80
5	20	Φ6.00

PERFORMANCE DATA

Lumen values are estimated with LED data sheet.

Watts	Lens	Lumen Output	CRI	ССТ	LPW
10	65°	480	90	3000K	48

Warranty

Five year limited warranty. Working temperature: -20°C to + 40°C(-4 °F to 104°F)

Note:

Specifications subject to change without notice.

1135 Thomas Busch Highway, Pennsauken, NJ 08110 ©2019 ABOVE ALL Lighting, Inc. All rights reserved